
DATA SHEET

Mass Flow Controllers & Meters



Model 5700

Model 5700

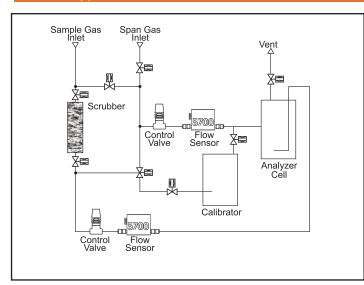
Electronic Flowmeter

The Brooks® Model 5700 is a gas flow meter specially designed to satisfy the needs of purge gas, process analysis and analytical flow measurement applications. The Model 5700 utilizes a proven thermal mass flow sensor which provides excellent repeatability, wide turndown and an electrical output signal. It has a rugged all stainless steel construction and no moving parts providing superior corrosion resistance and long-term reliability. The Model 5700 is an economical meter with an electrical output signal making it ideal for replacing turbine meters, variable area meters and other volumetric devices.

Product Features:

- Mass flow measurement No temperature or pressure correction required
- Wide range of flow rates Satisfies most applications
- Excellent repeatability Delivers consistent process/test results
- No moving parts Ensures long-term reliability
- Stainless Steel wetted materials Compatible with most process/test gases
- Single sided power input Simplifies and reduces cost of installation
- 0-5 Volt output signal Allows flow indication, trending and totalizing
- European Community CE Certified Ensures electrical integrity for every application

Product Applications



Gas Analyzer Application Diagram

- · Purge gas measurement
- · Gas analyzers
- Particle monitors
- Moisture analyzer
- Air/oxygen gauging equipment
- Medical anesthesia/oxygen systems
- Gas blanketing
- Exhaust flow measurement
- Aeration/Foaming
- · Hydrogen and oxygen gas measurement to burner feed
- · Bubbler system monitor
- Fermentation gas feed

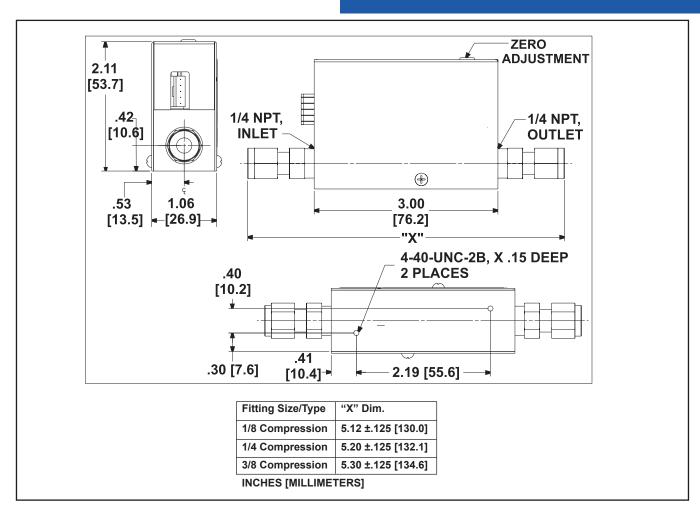
View Model 5700 Product Page



| PERFORMANCE | | | | | |
|-------------------------------|---|--|--|--|--|
| Standard Flow Ranges* | 0-10, 0-20, 0-50, 0-100, 0-200, 0-500 ml/min 0-1, 0-2, 0-5, 0-10, 0-20, 0-50 liters/min 20:1 | | | | |
| Rangeability | | | | | |
| Repeatability | 0.5% full scale | | | | |
| Accuracy | 5% full scale including linearity | | | | |
| Temperature Sensitivity | Zero: less than ±0.075% full scale per degree C Span: less than ±0.075% full scale per degree C | | | | |
| Pressure Sensitivity | Less than 0.05% per psi (0.0073% per KPa) | | | | |
| Mounting Attitude Sensitivity | Less than 0.5% full scale shift after rezeroing | | | | |
| Working Pressure | Up to 150 psig (1034 KPa) | | | | |
| Temperature Limits | Operating: 5 to 65°C Non-operating: -25 to 100°C | | | | |
| Materials of Construction | 304 and 316 Stainless Steel | | | | |
| Connections | Mechanical: 1/4" FNPT Electrical: 5-Pin post header horizontal mount AMP 171826-5. The mating connector is AMP 172053-5 | | | | |
| Power | 11.5 to 15.5 Vdc, 50 mA | | | | |
| Output Signal | 0-5 Vdc into 1000 ohms or greater | | | | |
| Dimensions | See Dimensions figure | | | | |
| Weight | 1lb/0.5Kg | | | | |

^{*}Nitrogen, 760 torr Reference Pressure, Reference Temperature defined by User

Product Dimensions



| Code Description | Code Option | Option Description |
|-----------------------------|-------------|--------------------------------|
| I. Base Model Number | 5700A | Model 5700 Mass Flow Meter |
| II. Flow Range (*) | Α | 0-10 ml/min |
| | В | 0-20 ml/min |
| | C | 0-50 ml/min |
| | D | 0-100 ml/min |
| | E | 0-200 ml/min |
| | F | 0-500 ml/min |
| | G | 0-1 liters/min |
| | Н | 0-2 liters/min |
| | J | 0-5 liters/min |
| | K | 0-10 liters/min |
| | L | 0-20 liters/min |
| | M | 0-50 liters/min |
| III. Reference Temperature | 1 | 70° F (Standard) |
| | 2 | 0°C (Normal) |
| IV. Process Connection | Α | Integral 1/4" (f)NPT |
| | В | 1/8" Compression |
| | C | 1/4" Compression |
| | D | 3/8" Compression |
| V. Material of Construction | 1 | Stainless Steel |
| VI. Options | А | None |
| | В | 10 ft (3 meter) cable assembly |
| | C | Clean for oxygen service |
| | D | Options B and C above |
| VII. User/OEM Code | А | Standard |

^{*}Nitrogen, 760 torr Reference Pressure, Reference Temperature defined by User

To order, please specify complete model number and process gas to be measured.

Sample Standard Model Code

| - 1 | II | III | IV | V | VI | VII |
|-------|----|-----|----|---|----|-----|
| 5700A | Н | 1 | Α | 1 | Α | Α |

Example: Specify:

Model Code - 5700AH1A1AA Process Gas - Carbon Dioxide

To Receive:

Model 5700

Flow 2 slpm N₂ (1.56 splm CO₂) Reference Temperature: 70°F Connection: 1/4" FNPT

3

Service and Support

Brooks is committed to assuring all of our customers receive the ideal flow solution for their application, along with outstanding service and support to back it up. We operate first class repair facilities located around the world to provide rapid response and support. Each location utilizes primary standard calibration equipment to ensure accuracy and reliability for repairs and recalibration and is certified by our local Weights and Measures Authorities and traceable to the relevant International Standards.

Visit www.BrooksInstrument.com to locate the service location nearest to you.

START-UP SERVICE AND IN-SITU CALIBRATION

Brooks Instrument can provide start-up service prior to operation when required. For some process applications, where ISO-9001 Quality Certification is important, it is mandatory to verify and/or (re)calibrate the products periodically. In many cases this service can be provided under in-situ conditions, and the results will be traceable to the relevant international quality standards.

CUSTOMER SEMINARS AND TRAINING

Brooks Instrument can provide customer seminars and dedicated training to engineers, end users, and maintenance persons. Please contact your nearest sales representative for more details. Due to Brooks Instrument's commitment to continuous improvement of our products, all specifications are subject to change without notice.

TRADEMARKS Brooks Brooks Instrument, LLC All other trademarks are the property of their respective owners.





DS-TMF-5700-MFM-eng/2017-7

Global Headquarters

Brooks Instrument 407 West Vine Street Hatfield, PA 19440-0903 USA Toll-Free (USA): 888-554-FLOW T: 215-362-3500

F: 215-362-3745 BrooksAM@BrooksInstrument.com

A list of all Brooks Instrument locations and contact details can be found at www.BrooksInstrument.com



